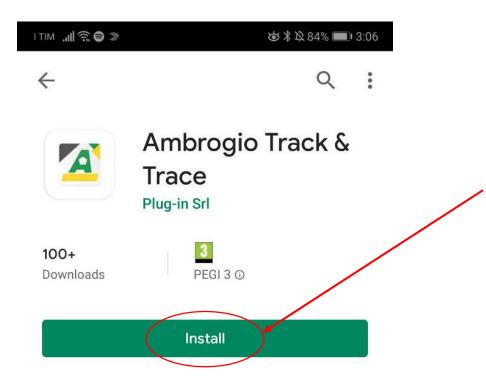
DOWNLOAD INSTRUCTIONS «AMBROGIO TRACK & TRACE» MOBILE APP

The "**Ambrogio Track & Trace**" app is used by all the drivers who collaborate with Ambrogio in Europe and allows to track customer loads in real time. Here's how to download it to your device:

ANDROID SMARTPHONES:

- 1) Open the **Play Store** app on your device
- 2) Look for "Ambrogio Track & Trace"
- 3) Click on "Install"





iOS (i-Phone) :

 On your device, open Safari browser and search for the website:

ios.ambrogio.network



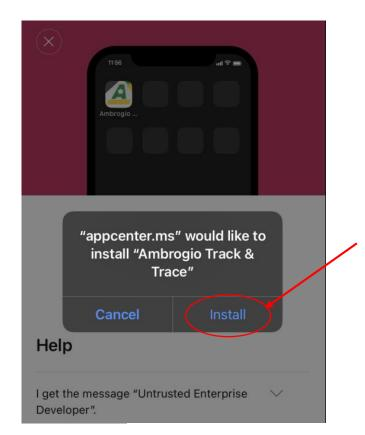
iOS 15: New Features -Everything You Need to Know iOS 15 is Apple's latest operating system for iPhones Provided to... macrumors.com/roundup/ios-15/



App Center Sign In Ambrogio Track & Trace for iOS by Zorzoni (Plug-In) Latest release Version 1.0.6 (6) INSTALL Jan 11, 2022 at 14:21 8.53 MB


2) Click on "INSTALL"

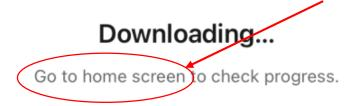
3) Click again on "**Install**" to confirm





4) A message will appear with **Downloading...** notification. **Close Safari** and go to home screen





5) On the home screen you will find the app.



If you open it, you will find this message, simply press **Cancel.**

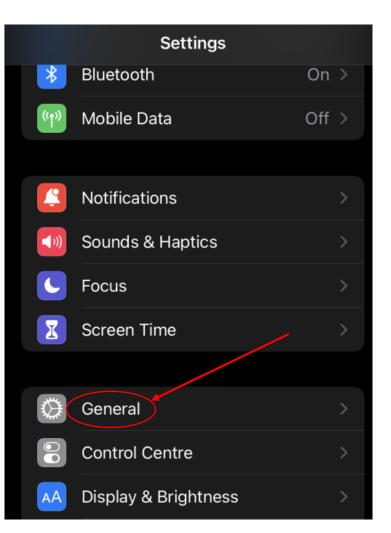


6) Open your device **Settings**





7) Click on "**General**" in the settings page



8) Click on "VPN & Device Management"

<	Settings General		
	Background App Refresh		
	Date & Time		
	Keyboard		
	Fonts		
	Language & Region		
	Dictionary	>	
	VPN & Device Management		
	Legal & Regulatory		

9) Click on "Plug-in s.r.l."

K Back VPN & Device Management			
VPN VPN	Not Connected	>	
Sign In to Work or School Account			
ENTERPRISE APP			
Plug-in s.r.l. Not Trusted		>	



10) Click on "Trust Plug-in **s.r.l.**"

Back

IN S.R.L."


A

12:07 🔊 1 4G Plug-in s.r.l. Apps from developer "iPhone Distribution: Plug-in s.r.l." are not trusted on this iPhone and will not run until the developer is Trust "Plug-in s.r.l." APPS FROM DEVELOPER "IPHONE DISTRIBUTION: PLUG-Ambrogio Track & Trace Verified

Plug-in s.r.l. **Trust "iPhone Distribution:** Plug-in s.r.l." Apps on This iPhone Trusting will allow any app from this enterprise developer to be used on your iPhone and may allow access to your data. Cancel Trust

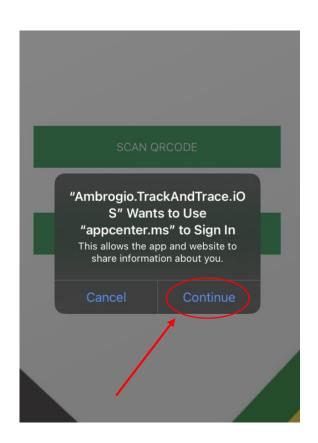
11) Click **Trust** again

12) Go back to home screen and open the App

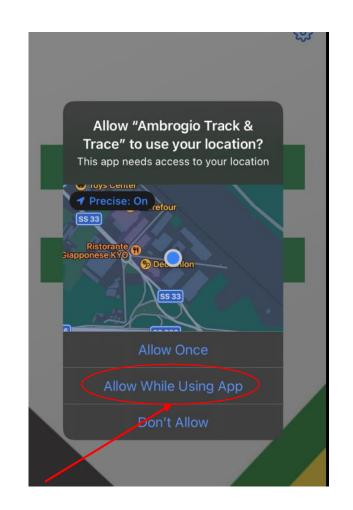




13) Click **"Continue"** on this screen



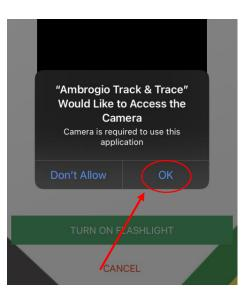
14) Click **"Allow While** Using App"



The app is now enabled to share positions with **Ambrogio Trasporti.**

In order to start a travel, enter code manually or use QR Code for a quicker access (suggested).

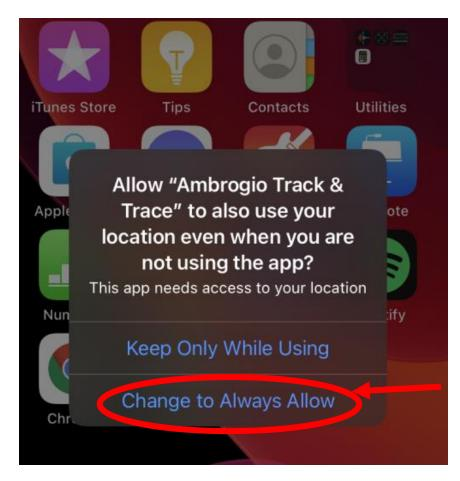
You can find our QR code on the documents. This will require the **permission to use the camera.**





If you **run the app on the background** your iPhone will ask for one more confirmation. Click to **Change to Always Allow.** This settings is intended to share the position data with the app in background and an **active load or delivery operation.**

Ambrogio app will not use ask or use your position when you are not actively tracking.



IMPORTANT

- None of your personal data is collected nor shared.
- The app internet data consumption is **very low**.

Thank you for your support in providing a better service to our customers!

